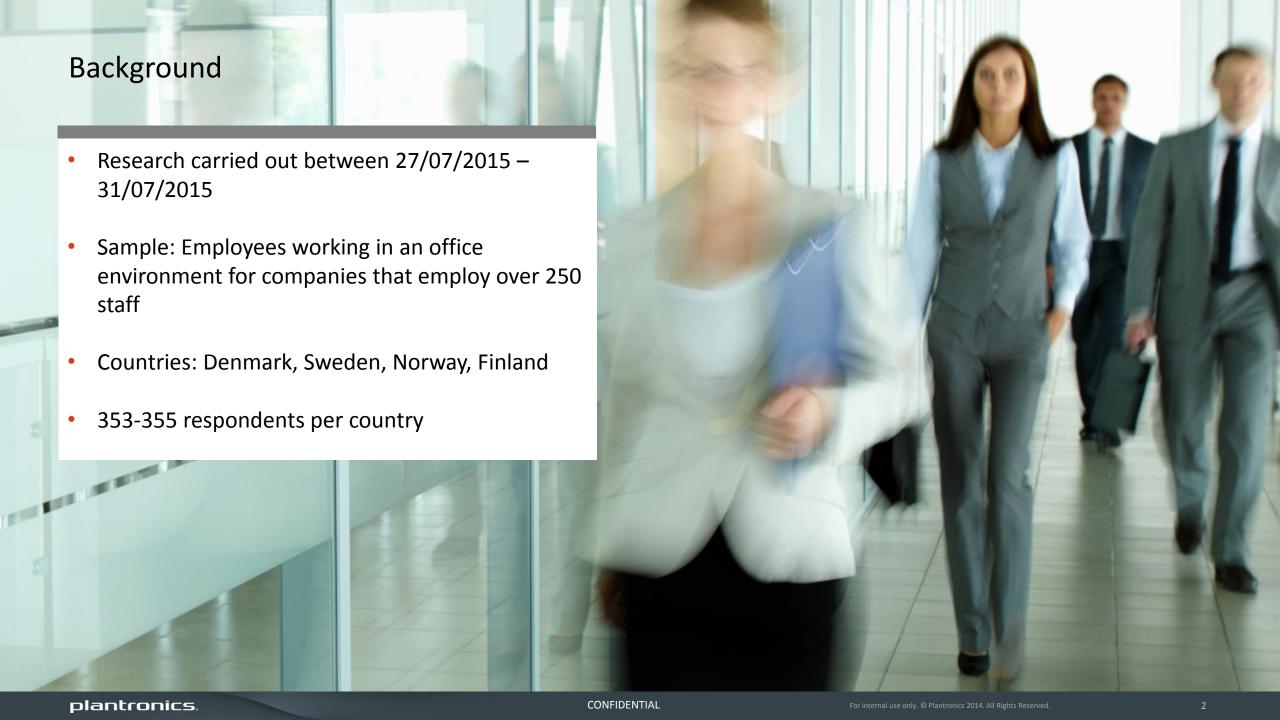
### Noise at work survey Nordics

July, 2015





In an average 5 day working week, how many days do you work in the office? (i.e. Monday to Friday)

Denmark

74%5 days

Sweden



69%5 days

Norway



77%5 days

Finland



**72**% 5 days

On a scale of 1-5, how distracting do you find the noise in your working environment? (5 being extremely distracting)

Denmark



86% at least quite distracting

Sweden



71% at least quite distracting

Norway



70% at least quite distracting

Finland



68% at least quite distracting



# What adverse effects does office noise have on you? (Tick up to three)

Denmark



Sweden



Norway



Finland



60%

distraction/lack of concentration 38%

decreased productivity

59%

distraction/lack of concentration

38%

decreased productivity

49%

distraction/lack of concentration

32%

decreased productivity

62%

distraction/lack of concentration

22%

decreased productivity



Which tasks do you find most difficult to complete in an noisy environment? (Tick up to three)

Denmark



Sweden



Norway



Finland



47%

Telephone calls

40%

Calculation/ Analytics 50%

Telephone calls

41%

Calculation/ Analytics 42%

Telephone calls

33%

Calculation /Analytics

48%

Telephone calls

32%

Content creation



## Do you believe you would be more productive in a less noisy environment?

#### Denmark



34% a lot more productive

47%

a little more productive

#### Sweden



44%

a lot more productive

42%

a little more productive

#### Norway



25%

a lot more productive

49%

a little more productive

#### Finland



26%

a lot more productive

53%

a little more productive





Has your company taken any action to remedy a noisy work environment?

#### Denmark



Norway



Finland



39% of companies took no action

13% of actions failed to address the issue

34%

Sweden

of companies took no action

21%

of actions failed to address the issue

48%

of companies took no action

9%

of actions failed to address the issue

50%

of companies took no action

11%

of actions failed to address the issue



## If/when your office is noisy, what actions do you take to do your work?

Denmark



27%close the door24%use headphones

Sweden



32% close the door 24% work from another place 21% use headphones

Norway



35% close the door 32% I do nothing 18% use headphones

Finland



28% close the door 23% work from another place 21% listen to music in isolation







Which of the following work activities do/would you prefer to do whilst listening to music? (tick up to three)

Denmark



58%Emails52%data entry

Sweden



65% data entry 51% emails

31%

creative thinking

Norway



57% data entry

55% emails

emails

39%

writing report

Finland



54% data entry

46%

emails



M

# What percentage of time do you spend making phone calls on the following devices?

Denmark



45% smartphone 42% landline 13% softphone on

computer

Sweden



60%
smartphone
32%
landline
8%
softphone on
computer

Norway




44%
landline
37%
smartphone
19%
softphone on
computer

Finland



75% smartphone 16% softphone on computer 9% landline



### How would you describe your work environment?

Denmark



69% open plan office 25% closed office

6% other

Sweden



58% open plan office 37% closed office 5%

other

Norway




49% open plan office 34% closed office 17% other

Finland



59%
open plan
office
36%
closed office
5%
other



### Conclusions

- Noise at work is a huge problem (74% of Nordics), only 26% believe its not at all distracting
- Root cause: Noisy colleagues and Voice communication (i.e. use of mobile phone) being most distracting
- 1/3 feeling productivity impacted and as many as 58% got lack of concentration
- Noise resulted in it being really tough to make calls (47% in Nordics)
- 80% stating they would be more productive if noise distractions were addressed
- In the Nordics 3/4 still work 5 days in the office and 31% would close the door in a noisy office environment
- 42% of interviewed had raised noise as an issue to management with as high as 43% of such being ignored and 14% of the fixing being inadequate
- Only 17% of people use headWARE to address the issue and more than half don't use (60%).

